DEVELON

ø

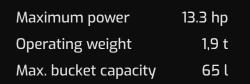
DX15

DEVELON

IN

Mini Excavators





LIFT MORE, LIFT HIGHER

The superior dumping height makes loading trucks easy, while the reach at ground level means you don't need to reposition as often when digging. With enhanced stability and lifting capacity, combined with best-in-class proportional auxiliary flow, the DX19 offers you the highest versatility in operating a wide range of attachments.

DEVELON

ALL-ROUND VERSATILITY AND IMPROVED PERFORMANCE

ADAPTABLE & SMOOTH

The DX19 open center hydraulic system with variable displacement pumps uses the engine's power more effectively, maximising pump output and offering more comfort, smoothness and accuracy.

- Fast cycle times, together with class-leading breakout forces, ensure maximum productivity
- Boom and arm cylinder cushioning increases overall smoothness
- Retractable undercarriage lets you enter buildings through the doors
- Variety of attachments provides maximum versatility

RETRACTABLE UNDERCARRIAGE

The retractable undercarriage enables you to enter buildings through the doors. Side-shifted work group provides excellent working visibility. New easy-to-operate durable blade extensions. Left-hand side-mounted offset cylinder to minimise chance of damaging surrounding objects.









TRANSPORTABILITY

The DX19 fits easily on a conventional trailer. Easier transportability with new integrated upper structure tie-down points.



EXTENDABLE BLADE

Long blade for extra stability and easy dustpanability.

MAXIMUM CONTROL IN EVERY SITUATION

ERGONOMICS LOWER EFFORT AND RAISE EFFICIENCY

Proportional auxiliary flow means that the excavator's power is matched by smooth, confident manoeuvres.

Using sensitive joysticks and clear controls positioned for convenient access, you are able to work safely and confidently with minimum effort. Even the switches have been ergonomically placed and positioned according to the frequency with which they are used. The highest standards of efficiency are just a finger's reach away.

RIGHT PANEL

- Dozer lever & fast speed switch
- Travel mode switch
- Proportional joystick
- New control panel

LEFT PANEL

Proportional joystick (including horn button) and undercarriage expandable width switch.





DISPLAY

All parameters checked in one view with new control panel (auto engine shutdown, auto cab lights switch-off, audible alarm in case of malfunction).

- 1. Engine hours, job hours, service codes, voltage, maintenance clock, countdown for glow plugs, RPM
- 2. General warning
- 3. Engine coolant temp
- Two speeds
- 5. Engine warning
- 6. Lights
- 7. Fuel gauge and alarm
- 8. Seat belt
- 9. Hydraulic warning
- 10. Info button Display menu


THE IDEAL WORKSPACE - DESIGNED AROUND YOU


OPERATING IN COMFORT

The sophisticated pressurised ISO-certified ROPS cab - together with excellent visibility and stability - provide optimal operator comfort and safety. Comfortably seated, you have easy access to several storage compartments and a clear all-round view of the worksite. Noise and vibration levels are minimised.

ENHANCED ALL-ROUND VISIBILITY

The new cab design features large windows and narrow pillars to maximise all-around visibility. Easy to open gas spring-assisted light and rigid front window.





ERGONOMIC OPERATOR ENVIRONMENT

Spacious cab with ample leg room, robust ergonomic pedals, large & flat floor, cup holder, storage box, etc.

CAB FLOOR PANELS

Easy tool-free removable cab floor panels for convenient service.



CAB ACCESSIBILITY

The operator can enter & sit down with ease thanks to the wide door.

DEPENDABLE PERFORMANCE FOR LOW LIFETIME COST

The reinforced chassis provides strength, while the optimised boom shape ensures uniform load distribution for greater durability. Top quality materials, the most advanced computer-aided design, and endurance testing under the most demanding conditions ensure your excavator keeps on performing. The DX1oZ is designed for low maintenance with longer intervals – resulting in more machine availability on-site. Meanwhile, skilled Develon-trained technicians are available to provide extra support when needed.

MORE DURABILITY - LESS MAINTENANCE

BOOM SWING

The swing bracket and the boom swing cylinder size ensure powerful and stable performance.

BLADE WITH CYLINDER & HOSES

The blade is extendable to comply with the undercarriage width. The blade cylinder hoses are split near the cab to make their replacement easy.

CYLINDERS & PROTECTED PIPES

The cylinder is mounted above the boom to ensure its protection. The pipes and hoses are well routed and protected inside the boom.

CENTRALISED GREASING POINTS

To make maintenance easier, the greasing points have been centralised.

SERVICE TOOL CONNECTOR


Enables you to have direct access to all maintenance data for easier service & troubleshooting.

BATTERY CUT-OFF SWITCH

For more safety and to maintain battery capacity.

UNDERCARRIAGE

Reinforced and expandable undercarriage from 980 mm to 1360 mm.









TECHNICAL SPECIFICATIONS

ENGINE

3

Model Yanmar / 3TNV74F-SPBC (EU Stage V)

No. of cylinders

Piston displacement

 Max. net power at 2400 rpm

 ISO 14396
 11.0 kW (14.7 hp)

 Max. net torque at 1800 rpm

 SAE J1995
 5.11 kgf/m (50.2 Nm)

Bore × stroke

74 mm × 77 mm

Starter

12 V / 1.4 kW

Batteries - Alternator 12 V / 500 A - 12 V / 40 A

Air filter

Dual dry replaceable paper cartridge

PERFORMANCE

Bucket dig	ging force (ISO 6015)	
20835 N		
Arm diggin	g force (ISO 6015)	
10371 N		
Drawbar pu	u	
19380 N		
Travel spee	d fast / slow	
4.0 / 2.5 kn	/h	
Gradeabilit	y	
30°		

SWING MECHANISM

Swing speed 8.4 rpm Boom swing angle L/R 80° / 60° Swing drive Orbit motor

HYDRAULIC SYSTEM

Pump typeDual piston pump with gear pumpPump capacity41.3 l/minPump 1 capacity at 2500 rpm11.3 l/minPump 2 capacity at 2500 rpm15 l/minPump 3 capacity at 2500 rpm15 l/minAuxiliary flow

30 l/min **Auxiliary relief** 180 bar

ENVIRONMENTAL

Noise level LpA (EU Directive 2006/42/EC)
79 dB(A)
Noise level LWA (EU Directive 2000/14/EC)
93 dB(A)
Whole body vibration (ISO 2631–1)
0.74 ms ⁻²
Hand-arm vibration (ISO 5349–1)
1.42 ms ⁻²
Hand-arm vibration (ISO 5349–1) Uncertainty
0.37 ms ⁻²

FLUID CAPACITIES

Fuel tank	19 l
Hydraulic system	19 l
Cooling system	3.3 l
Engine oil plus oil filter	3.3 l
Final drive (each)	0.4 l

WEIGHTS

Operating weight with cab


1877 kg

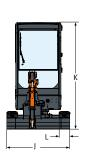
Operating weight with canopy

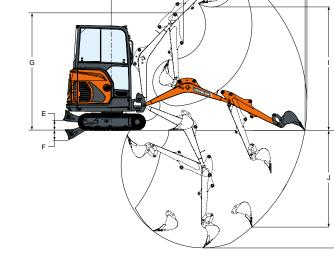
1781 kg Ground pressure

32.4 kPa

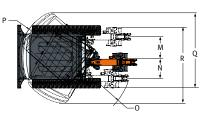
DIMENSIONS AND WORKING RANGE







н



DIMENSIONS

А	Blade height	235 mm
В	Ground clearance	419 mm
С	Engine cover height	1340 mm
D	Length of track on ground	1114 mm
Е	Machine centre line to blade	1252 mm
F	Min. radius in travel position	2812 mm
G	Overall track length	1476 mm
Н	Shipping length - std arm	3812 mm
Н	Shipping length - long arm	3831 mm
I	Track lug height	25 mm
J	Blade width (retracted)	1360 (980) mm
К	Overall height	2299 mm
L	Track width	230 mm
М	LH boom offset	433 mm
N	RH boom offset	589 mm
0	Min. turning radius	1154 mm
Р	Swing clearance, rear	1009 mm
Q	Working width at max. RH rotation	1801 mm
R	Working width at max. LH rotation	1645 mm

WORKING RANGE

-	2	
А	Bucket pivot angle	196°
В	Max. reach - std arm	4084 mm
В	Max. reach - long arm	4257 mm
С	Max. reach at ground level - std arm	4039 mm
С	Max. reach at ground level - long arm	4214 mm
D	Min. swing radius - std arm	1542 mm
D	Min. swing radius - long arm	1561 mm
Е	Max. blade height	220 mm
F	Max. blade depth	204 mm
G	Max. height at min. swing radius	2564 mm
Н	Max. digging height - std arm	3573 mm
Н	Max. digging height - long arm	3701 mm
I	Max. dump height - std arm	2566 mm
I	Max. dump height - long arm	2693 mm
J	Max. vertical wall depth - std arm	1948 mm
J	Max. vertical wall depth - long arm	2115 mm
Κ	Max. digging depth - std arm	2385 mm
Κ	Max. digging depth - long arm	2565 mm

LIFT CAPACITIES • WITH CANOPY • LONG ARM • ADDITIONAL COUNTERWEIGHT • WITHOUT BUCKET

OVER BLADE, BLADE DOWN

Lift Point Height [H]	Lift at max. radius (kg)	Lift radius [R] (kg) 2.0 m	Lift radius [R] (kg) 3.0 m	Max. radius [R] (mm)
2.0 M	380 *	-	341 *	3372
1.0 M	372 *	496 *	412 *	3708
o.o m	364 *	855 *	466 *	3691
-1.0 M	351 *	735 *	406 *	3315

OVER BLADE, BLADE UP

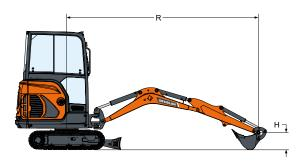
Lift Point Height [H]	Lift at max. radius (kg)	Lift radius [R] (kg) 2.0 m	Lift radius [R] (kg) 3.0 m	Max. radius [R] (mm)
2.0 M	249	-	341 *	3372
1.0 M	208	496 *	282	3708
o.o m	203	475	267	3691
-1.0 m	230	444	261	3315

OVER SIDE, BLADE UP

Lift Point Height [H]	Lift at max. radius (kg)	Lift radius [R] (kg) 2.0 m	Lift radius [R] (kg) 3.0 m	Max. radius [R] (mm)
2.0 M	295	-	341 *	3372
1.0 M	244	496 *	334	3708
o.o m	240	540	317	3691
-1.0 M	275	521	298	3315

OVER SIDE, BLADE UP, RETRACTED

Lift Point Height [H]	Lift at max. radius (kg)	Lift radius [R] (kg) 2.0 m	Lift radius [R] (kg) 3.0 m	Max. radius [R] (mm)
2.0 M	178	-	217	3372
1.0 M	147	373	208	3708
0.0 m	146	323	193	3691
-1.0 M	166	324	186	3315



1. Lifting capacities are in compliance with ISO 10567:2007(E).

2. The load point is at the end of the arm.

3. * = The nominal loads are based on hydraulic capacity.

4. The nominal loads shown do not exceed 75% of tipping loads or 87% of hydraulic lifting capacity.

5. For lifting capacity with bucket, simply subtract the actual weight of the bucket from the values.

6. The configurations indicated do not necessarily reflect the standard equipment of the machine.

STANDARD AND OPTIONAL EQUIPMENT

- Canopy
- Extendable undercarriage
- Track expansion switch
- 2nd travel speed
- Dozer blade with two blade extensions
- 1st auxiliary line (double acting) on arm
- Stationary seat
- Control console locks
- Foldable & ergonomic pedals
- Engine speed control lever
- Retractable seat belt
- Upper-structure four-point tie down
- Advanced service diagnostics
- Engine with overheat automatic shutdown

- Full fuel warning alarm
- Hydraulic and travel control lockouts
- Battery switch off
- Spark arrester muffler
- Boom light metal protection
- Storage compartment
- Cup holders
- Long blade
- 1090 mm arm
- Cab ROPS TOPS
- Hydraulic joystick control
- 0 1270 mm arm
- Develon Hydraulic Breaker HBo3H, 700-1200 bpm, 120 dB

Some of these options may be standard in some markets. Some of these options may not be available for certain markets. Please check with your local DEVELON dealer for more information about availability or to adapt your machine to your application needs.

• Standard • Optional



OPTIONAL ATTACHMENTS

NEED A BREAK?



Available on 1 to 10 tons Excavators

OPTIMIZED PERFORMANCE

HB series are optimized for Develon Excavators, fully certified by Develon engineering.

PERFORMANCE

Develon HB breakers offer powerful performance and top notch productivity, whether you are demolishing concrete or breaking rocks.

WARRANTY

IN FILLER STATE

EVELO

Avoid compatibility and warranty coverage arguments from using nonapproved breaker. Develon offers standard warranty up to 2 years.

TOTAL COST OF OWNERSHIP

Even with 2-year warranty, HB-series are offered at reasonable price, providing customer benefits in total cost of ownership.

BUCKETS SETS

Whatever the width, tackle any digging operation with our buckets sets.

Available on 1 to 10 tons Excavators

Each set contains:

- 1 pin-on quick coupler
- 3 digging buckets with teeth
- 1 grading bucket

SIDE CUTTERS & BOTTOM WEAR STRAPS

The digging buckets are equipped with thick and chamfered side cutters, and bottom wear straps covering 90% of the bottom of the bucket.

INCREASED STIFFNESS

The grading bucket is equipped with one or more web plates to increase the stiffness of the bucket.





Powered by Innovation

DISCOVER MORE: DX19



HD Hyundai Infracore Europe s.r.o. IBC - Pobřežní 620/3, 186 00 Praha 8-Karlín Czech Republic

